

8.2 Cell Respiration

Question Paper

Course	DP IB Biology
Section	8. Metabolism, Cell Respiration & Photosynthesis (HL Only)
Торіс	8.2 Cell Respiration
Difficulty	Medium

Time allowed:	20
Score:	/10
Percentage:	/100

Head to <u>savemyexams.co.uk</u> for more awesome resources

Question 1

Which row best describes an oxidation reaction?

	Hydrogen	Oxygen	Electrons	Energy
Α	Loss	Gain	Loss	Released
В	Gain	Gain	Loss	Absorbed
С	Gain	Loss	Loss	Released
D	Loss	Gain	Loss	Absorbed

[1mark]

Question 2

Which of the following best shows the reduction of NAD?

A. NAD + H₂ \rightarrow NADH + H⁺

 $\mathsf{B}.\,\mathsf{NAD^{+}}+\mathsf{e^{-}}+\mathsf{H^{+}}\rightarrow\mathsf{NADH}+\mathsf{H}$

C. NAD + 2H + 2e⁻ → NADH

D. NAD⁺ + 2e⁻ + 2H⁺ \rightarrow NADH + H⁺

[1 mark]

Question 3

Which statements correctly describe phosphorylation and dephosphorylation reactions?

I. The phosphorylation of ADP is an endergonic reaction.

II. The dephosphorylation of ATP is an endergonic reaction.

III. The phosphorylation of ADP is a hydrolysis reaction.

IV. The dephosphorylation of ATP is a hydrolysis reaction.

A. I and II

B. II and III

C.I and IV

D. II and IV

[1 mark]

Head to <u>savemyexams.co.uk</u> for more awesome resources

Question 4

Which row shows the products of glycolysis?

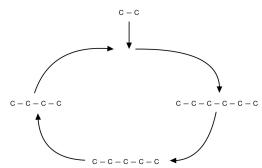
	ATP	Pyruvate	Glucose	Reduced NAD
Α	4	2	0	2
В	2	2	2	2
С	2	1]	2
D	2	2	0	2

[1 mark]

Question 5

The diagram below shows a simplified Krebs cycle.

How many times does decarboxylation occur during the Krebs cycle?



A. Once

B. Twice

C. Three times

D. Four times

[1mark]



Question 6

Which of the following is true of oxidative phosphorylation?

I. It is the last stage of aerobic respiration.

- II. It takes place on the inner mitochondrial membrane.
- III. It involves chemiosmosis.
- IV. It involves the electron transport chain.

A.I,II, and IV

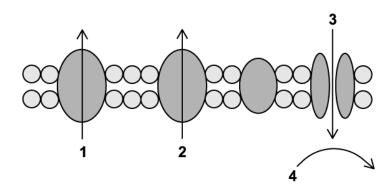
B. II and IV

- C.I,II, and III
- D. I, II, III, and IV

[1mark]

Question 7

The diagram below represents a simplified version of the electron transport chain and chemiosmosis.



Which row correctly describes the events labelled 1-4 above?

	1	2	3	4
A	Protons move across the cristae into the intermembrane space	Protons move across the cristae into the intermembrane space	Protons are pumped through ATP synthase	ADP is phosphorylated
в	Protons move across the cristae into the matrix	Protons move across the cristae into the matrix	Protons are pumped through ATP synthase	ATP is phosphorylated
с	Protons move across the cristae into the intermembrane space	Protons move across the cristae into the intermembrane space	Protons diffuse through ATP synthase	ADP is phosphorylated
D	Protons move across the cristae into the intermembrane space	Protons move across the cristae into the intermembrane space	Protons diffuse through ATP synthase	ATP is phosphorylated

Head to <u>savemyexams.co.uk</u> for more awesome resources

[1 mark]

Question 8

Chemiosmotic theory was proposed by Nobel Prize winner Peter Mitchell in the 1960s, leading to what is considered to be a paradigm shift.

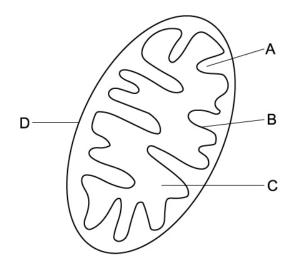
Which of the following correctly defines the term paradigm shift?

- A. A significant change to the set of ideas that underpin scientific thinking.
- B. When a new discovery leads to advances in scientific knowledge.
- $C. \ The acceptance of novel and radical ideas.$
- D. The acceptance of Darwin's theory of evolution by natural selection.

[1mark]

Question 9

The diagram below shows a mitochondrion.



Where in this organelle is ATP synthase found?

[1 mark]



Question 10

Which row correctly shows the features of a mitochondrion that can be observed and labelled on a drawing using a transmission electron microscope (TEM)?

	Mitochondrion shape	RNA and DNA	Cristae	Intermembrane space
Α	Yes	Yes	Yes	Yes
В	Yes	No	Yes	No
С	Yes	Yes	No	Yes
D	Yes	No	Yes	Yes

[1 mark]