

# 2.6 Transcription & Translation

# **Question Paper**

Course	DP IB Biology	
Section	2. Molecular Biology	
Topic	2.6 Transcription & Translation	
Difficulty	Easy	

Time allowed: 50

Score: /41

Percentage: /100

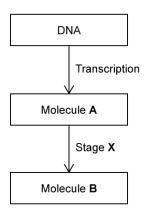


 $Head to \underline{save my exams.co.uk} for more a we some resources$ 

# Question la

a)

The following diagram shows the process of protein synthesis.



i) Identify stage **X**.

[1 mark]

ii)

State where in the cell stage **X** occurs.

[1 mark]

[2 marks]

# Question 1b

b)

Label molecule **A** and **B** in the diagram.

[2 marks]

Head to <u>savemy exams.co.uk</u> for more awe some resources

# Question 1c

c)

State **one** difference in structure between DNA and molecule **A** identified at part b).

[1 mark]

[1 mark]

### Question 1d

d)

Molecule **B** is synthesised from monomers.

Identify the monomers of molecule **B**.

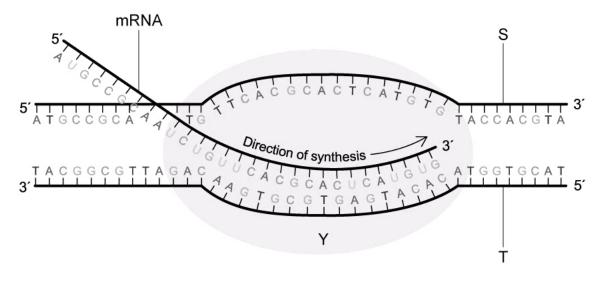
[1 mark]

[1 mark]

# Question 2a

a)

The diagram below shows one of the stages in protein synthesis.



ldentify the stage of protein synthesis represented by the diagram.

[1 mark]

ii)

State **one** reason for your answer in part i).

[1 mark]

Savering Livating	
Head to <u>savemy exams.co.uk</u> for more awe some resources	
	[2 marks]
	[Zillarko]
Question 2b	
b)	
Enzyme <b>Y</b> plays an important role during the stage of protein synthesis identified at part a) i).	
i)	
Identify enzyme <b>Y</b> .	
	[1 mark]
ii)	
State the role of this enzyme during protein synthesis.	
	[] manual
	[1 mark]
	[2 marks]
Overallen On	
Question 2c	
c)	
Label strands <b>S</b> and <b>T</b> of the DNA molecule.	
	[2 marks]
	[2 marks]
Question 2d	
d)	

# Question 2d

ii)

 $\label{thm:equiv} \textbf{Explain the purpose of creating an mRNA copy of the genetic code on the DNA molecule}.$ 

[2 marks]



 $Head to \underline{savemyexams.co.uk} for more a we some resources\\$ 

	- 1		-
/ Ni i	ACT!	$\sim$	40
Wu	esti	ш	Ja
~ ~			

a)

The following DNA base triplets form part of a gene coding for a polypeptide.

#### **CCC ATA CTT GGA**

State the mRNA codons that would be transcribed from this section of the gene.

[2 marks]

[2 marks]

# Question 3b

b)

The gene mentioned in part a) formed an mRNA molecule that consisted of 180 nucleotides.

Calculate the number of amino acids that will be coded for by this gene. Show your working.

[2 marks]



 $Head to \underline{savemy exams.co.uk} for more awas ome resources$ 

# Question 3c

c)

The table below shows mRNA codons and their corresponding amino acids.

#### Second letter

		U	С	A	G		
	U	UUU Phe UUA Leu	UCU UCC UCA UCG	UAU Tyr UAC Stop UAG Stop	UGU Cys UGC Stop UGG Trp	U C A G	
letter	С	CUU CUC CUA CUG	CCU CCC CCA CCG Pro	CAU His CAA CAG GIn	CGU CGC CGA CGG Arg	D O A G	Third
First letter	А	AUU AUC AUA AUG Met	ACU ACC ACA ACG	AAU AAC AAA AAG Lys	AGU Ser AGA AGG Arg	U C A G	letter
	G	GUU GUC GUA GUG	GCU GCC GCA GCG	GAU GAC GAA GAG GIu	GGU GGC GGA GGG	J C A G	

Use this table to state the amino acid sequence of the section of the gene given in part a).

[2 marks]

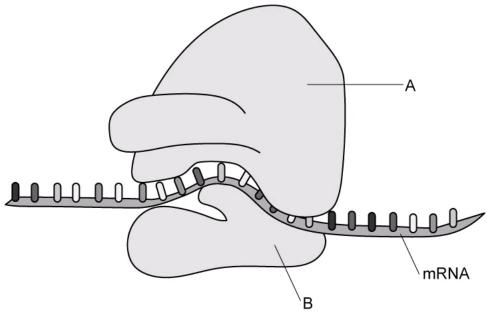


 $Head to \underline{save my exams. co.uk} for more a we some resources$ 

# Question 4a

a)

The diagram below shows the structure of a ribosome.



Identify parts **A** and **B** of the ribosome.

[2 marks]

[2 marks]

# Question 4b

b)

State **one** substance that a ribosome is composed of.

[1 mark]

[1 mark]

# Question 4c

c)

Describe the role of a ribosome in the process of protein synthesis.



 $Head to \underline{save my exams.co.uk} for more awe some resources$ 

Question 4d	
d) The mRNA molecule that is shown in the diagram at part a) carries the genetic code in the form of codons.	
Define the term 'codon'.	
	[1 mark]
	[1 mark]
Question 5a	
One mark is available for clarity of communication throughout this question.	
a)  Describe how the structure of a tRNA molecule contributes to the accuracy of the translation.	
	[3 marks]
	[3 marks]
Question 5b	
b)	
Draw a labelled diagram of two nucleotides bonded together within the same DNA strand.	
	[5 marks]
	[5 marks]



 $Head to \underline{save my exams.co.uk} for more a we some resources$ 

			_
( - ) i	ıest	IOT	1 20
w	ょせるに	.IVI	JU

c)

Outline the three stages of polymerase chain reaction (PCR).

[7 marks]

[7 marks]